Reference: Client:

Project: Consultant:

Location: Contractor:

Date: Submitted by:



Model SSD-RD-201

True Round Smoke Damper Class 1, UL-Classified

(Class I is < 8 cfm per sq. ft. @ 4" w.g.)

Application:

The CVS-SAFE4 model SSD-RD-201 is a True Round Class 1 leakage rated Smoke Damper (tested per UL 555S). The SSD-RD-201 has be qualified to 2,000 FPM and 4"w.g. for smoke control applications. The SSD-RD-201 is rated for airflow and leakage in either direction.

MAXIMUM VELOCITY: 2000 fpm (10.2 m/s) MAXIMUM PRESSURE: 4" w.g. (1kPa)

Standard Construction:

	Standard	Optional
Frame Material	20 Gauge (1) Galvanized Steel Integral Sleeve	
Blade Material	Double Thickness Galv. Steel, equivalent to 18 gauge (1.2) with welded channel reinforcement	
Frame Depth	16" (406)	20" (508) or 24" (610)
Dimensions	Actual - 1/8" (3)	Actual
Axle Bearings	Bronze Oilite (press fit into frame)	
Axle Material	3/8" (10) Square, Plated Steel	
Jackshaft	1/2" (13) diameter plated steel	
Seals	Pressure sensitive 450°F (232°C) silicone sandwiched between blades	
Linkage	Jackshaft to blade	
Operating Temp.	350° (177°C)	
Retaining Plates	Two 20 gauge (1) galv. steel completed with angle clips	
Leakage Class Rating	Class 1	Class 2(see Model SSD-RD-202)

All dimensions shown in inches, parentheses () indicate millimeters.

Minimum and Maximum Sizes:

SSD-RD-201	Minimum Size (WxH)	Maximum Size (WxH)
Vertical (Wall) or Horizontal (Floor)	8" dia. (203)	24" dia. (610)

All dimensions shown in inches, parentheses () indicate millimeters.



SEE COMPLETE MARKING ON PRODUCT

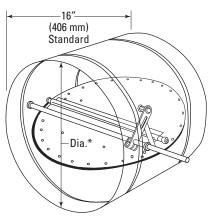


LISTINGS:

UL Listing: R27700(UAE), R41135(KSA), R40068(Qatar), R41122(Egypt)

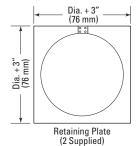
STANDARDS MET:

NFPA Standards: 92A, 92B, 101 & 105 **Building Code Standard:** ICC International Building Code



*Diameter of Damper will be furnished approximately 1/8" (3) undercut.

Included Mounting Accessories



Note: Retaining Plate on Operator Side of damper is installed at the factory.

Optional Construction:

Remote Control Box

RCB-1 RCB-2 RCB-3

Smoke Detector

Factory Mounted Shipped Loose

Actuators (refer to UL Damper Actuator Reference Chart)

Electric (model #):___ Pneumatic (model #):_

Actuator Location

Right External (std) Left External Internal

Auxiliary Switch

Add to Actuator (std.) Add to Damper (switch package)

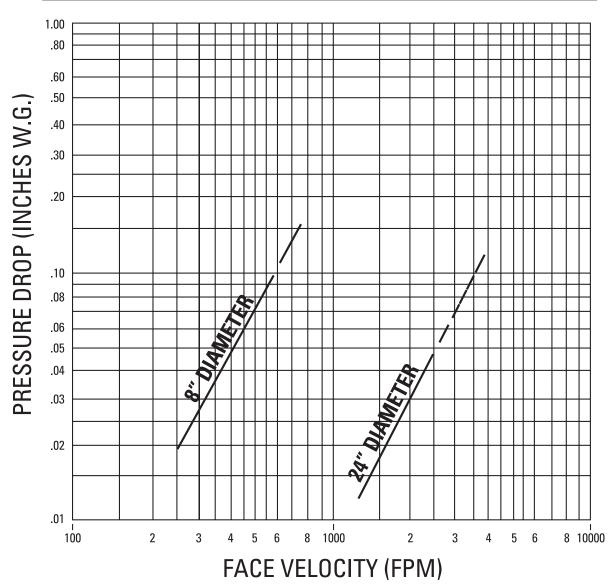
Momentary Test Switch

Submittal



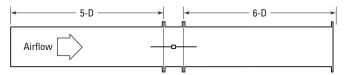
PERFORMANCE DATA & NOTES - Model SSD-RD-201 Class 1 True Round Smoke Damper





Pressure drop testing was performed by an independent laboratory to the AMCA Standard 500-D, Fig. 5.3 (ductwork upstream and downstream).

AMCA Figure 5.3 - Ducted Inlet and Outlet



Illustrates a fully ducted damper. This configuration has the lowest pressure drop of the three test configurations because entrance and exit losses are minimized by straight duct runs upstream and downstream of the damper.

Submittal



ACTUATORS & SLEEVES - Model SSD-RD-201 Class 1 True Round Smoke Damper

Actuator Requirements:

UL555S requires that all leakage rated dampers be provided with factory mounted actuators. Available actuators vary by damper size and velocity, pressure and temperature ratings. Consult Motor/Actuator sheet for UL Products for current offering.

If pneumatic actuators are employed, the actuator will be plumbed to a PFV (Pneumatic Fusible Valve). The PFV is used in conjuction with a restrictor valve to also provide controlled closure.

Sleeve Requirements:

Standard sleeve depth is 16" (406), which is appropriate for use with up to a 5" deep (127) wall/floor and 2-sided mounting angle installation. (See Detail to the right).

When the wall/floor thickness exceeds 5" (127), the SSD-RD-201 can be ordered with an integral sleeve of 20" (508) or 24" (610) to accommodate the thicker wall/floor.

The actuator is always externally installed on the right-hand of the damper when viewed from the jackshaft side. **The damper may be installed/rotated 180°** such that the actuator will be located on the left hand side.

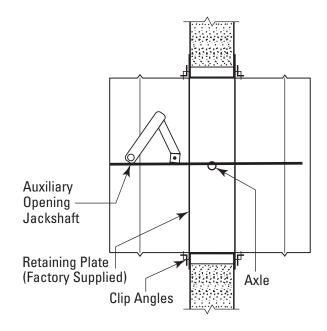
The blade closure line must be within the plane of the fire-rated wall/floor.

SSD-RD-201 Notes:

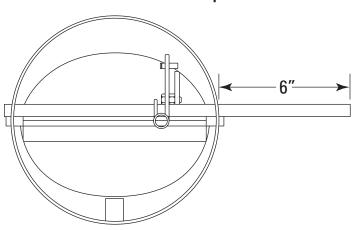
- Dampers are furnished approximately 1/8" undersized.
- The SSD-RD-201 can only be provided with externally mounted actuators.

Applicable CVS Literature:

- Smoke Damper Installation, Operation and Maintenance (IOM)
- Optional Sealing of Dampers in Fire and Smoke Rated Walls or Floors
- Installing the Smoke Detector
- Field Modification of Factory Supplied Sleeves



Clearance Requirements



Submittal