Reference:	Client:	
Project:	Consultant:	
		Manufacturing Excellence
Location:	Contractor:	Model FSD-3V-CR-211
		Combination Fire/Smoke Corridor Damper
Date:	Submitted by:	3V Blade, 1 Hour, Class 1, UL-Classified
		(Class Lis < 8 cfm per sq. ft. @ 4" w.q.)

SEE COMPLETE MARKING

R40068(Qatar), R41122(Egypt)

*Width (A dimension) and Height (B dimension) of damper are

approximately 1/4" undercut. With 20 gauge sleeve,

dimensions are roughly actual.

Fire Separation (By Others)

10 (3.5)

Add to Damper (STO/R)

ON PRODUCT

UL Listing: R27700(UAE), R41135(KSA),

NFPA Standards: 80, 90A, 92A, 92B and 101

STANDARDS MET:

ICC International Building Code

Building Code Standard:

LISTINGS:

FSD-3V-CR-211

In Sleeve-

Optional Construction: Auxiliary Switch

Momentary Test Switch

165°/250°

20 (1.0)

Remote Control Box

Factory Sleeve:

1-Side

RCB-1

Smoke Detector Factory Mounted

Temp:

Length:

Gauge:

Add to Actuator (recommended)

(Std. 16" [406])

Framed Retaining Angles (FRA)

2-Sides

RCB-2

Electric: Model #____

Right External (Std)

18 (1.3)

Actuators (Refer to UL Damper Actuator Reference Chart)

DTO/R Dual Thermostat Override w/ Dual Position Indicator Switches

16 (1.6)

212°/350°

14 (2.0)

Pneumatic: Model #____

Internal

Submittal

Left External

165°/350°

RCB-3

Shipped Loose

Application:

The CVS-SAFE4 model FSD-3V-CR-211 is a combination fire/smoke Corridor Damper with 3V style blades. The FSD-3V-CR-211 is used to prevent the spread of fire and smoke through a penetration in a fire and smoke rated corridor ceiling construction. The FSD-3V-CR-211 can be installed in static or dynamic systems up to the allowable tested pressures and velocities below.

MAXIMUM VELOCITY: 2000 fpm (10.2 m/s) MAXIMUM PRESSURE: 4" wg (1kPa)

Standard Construction:

	Standard	Optional
Frame Material	20 Gauge (1) Galv. Roll- Formed Steel hat section w/ staked corners for integral bracing	
Blade Material and Type	16 Gauge (1.5) "3V" Galv. Roll-Formed Steel	
Blade Sizes	Min. width of 4.25" (108) to max. width of 7.25" (184)	
Frame Depth	5" (127)	
Dimensions	Actual - 1/4″ (6)	Actual
Axle Bearings	Bronze Oilite (press fit into frame)	
Axle Material	Square, Plated Steel	
Seals	Pressure sensitive 450°F (232°C) silicone blade edge seals and flexible stainless jamb seals	
Linkage	.125″ (3.2) plated steel, Concealed in Frame	
Sleeve	16" x 20 gauge (406x1) galvanized steel	Wide variety of gauges and lengths available
Heat Responsive Device	Electric thermostat 165°F (74°C)	212°F (100°C) 250°F (121°C) 350°F (177°C)
Operating Temp.	350° (121°C)	
Leakage Class Rating	Class 1	Class 2 (see Model FSD-3V-CR-212)
UL Hour Rating	1 Hour	

All dimensions shown in inches, parentheses () indicate millimeters.

Minimum & Maximum Sizes:

Corridor	Minimum	Maximum
Damper Model	Size	Size
FSD-3V-CR-211 Horizontal	8x8 (203 x203)	24x24 (610 x 610)

All dimensions shown in inches, parentheses () indicate millimeters.

1 As part of our continuous improvement program, we reserve the right to make further improvements without notice.

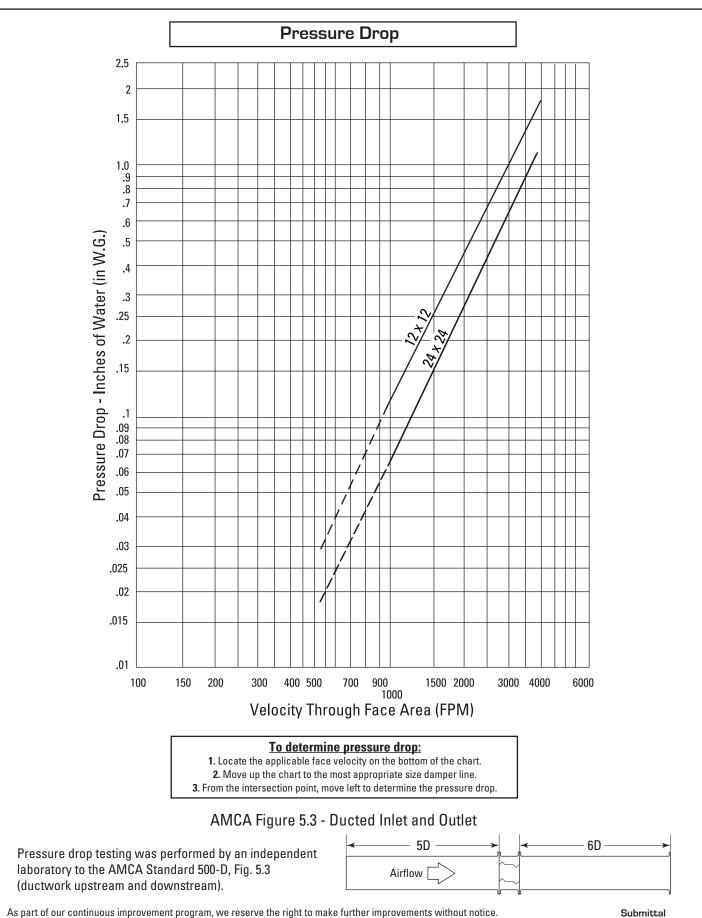
Type:

Location:



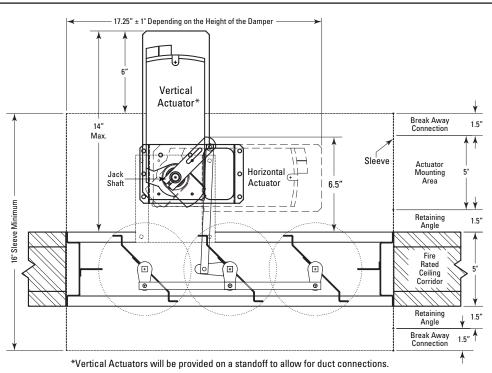
2

PERFORMANCE DATA - Model FSD-3V-CR-211 Combination Fire/Smoke Corridor Damper





ACTUATORS & SLEEVES - Model FSD-3V-CR-211 Combination Fire/Smoke Corridor Damper



Actuator Requirements:

UL555S requires that all leakage rated dampers be provided with factory mounted actuators. Available actuators vary by damper size and velocity, pressure and temperature ratings. Consult Motor/Actuator sheet for UL Products for current offering.

All electric actuators will be factory wired to a single heat-responsive device. The default heat-responsive device is a resettable thermostat that interrupts power to the actuator allowing for controlled closure.

Sleeve Requirements:

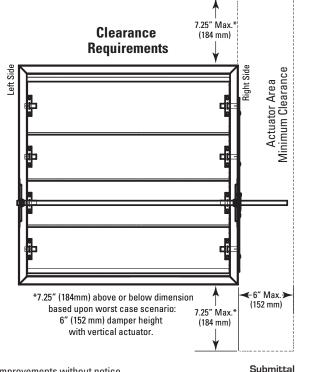
Standard sleeve depth is 16" (406), which is appropriate for use with up to a 5" deep (127) ceiling and 2-sided mounting angle installation. (See Detail above).

When the actuator is externally mounted and the ceiling thickness exceeds 5" (127), add 1" (25) for each additional inch of ceiling thickness to ensure sleeve fully penetrates the ceiling. Each additional 1" (25) added will be added to the non-actuator side.

As a standard, the actautor is externally installed on the lower right-hand half of the damper when viewed from the jackshaft side. **The damper may be installed/rotated 180°** such that the actuator will be located on the upper left. The top of the damper is either side of the frame as long as the blades are running parallel.

Damper is not approved for installation with the blades running vertically.

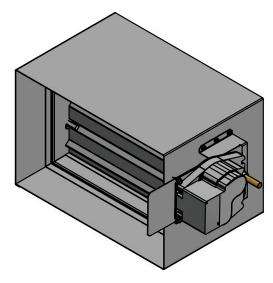
The entire damper frame does not have to be installed in the plane of the ceiling. The requirement is that the blade closure line (the center line of the 5"(127) damper frame) must be within the plane of the fire-rated corridor ceiling.



3 As part of our continuous improvement program, we reserve the right to make further improvements without notice.



SLEEVES & TRANSITIONS - Model FSD-3V-CR-211 Combination Fire/Smoke Corridor Damper



Standard Sleeve configuration where sleeve is added to damper. Damper size will be 1/4"(6) under ordered dimensions; sleeve dimension will be roughly ordered dimensions.

Flanges: An optional 3/4" (19) flanged sleeve is available for grille mounting.

<u>Note</u>: If actuator is to be externally mounted, the flange(s) will need to be field installed.

Duct Connections/Sleeve Transitions:

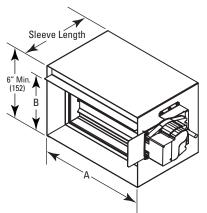
Minimum Damper height is 6" (152). If smaller duct heights are required, a transition will be supplied as shown in the detail FSD-3V-CR-211.

• Minimum duct height for is 4" (102).

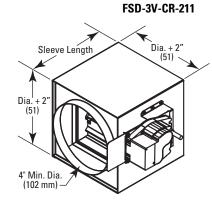
FSD-3V-CR-211

Square to Round transitions attached on both ends of the damper sleeve (Model FSD-3V-CR-211). Product is ordered on duct Diameter; damper will be fabricated 2" (51) larger in width and height. Collar extends 1.25" (32) beyond the sleeve length.

• Minimum 4" (102) diameter, Maximum 22" (559) diameter.



A = Duct Width B = Duct Height



Rectangular to Oval (Model FSD-3V-CR-211) or Square/Rectangular to Square/Rectangular (Model FSD-3V-CR-211) transitions attached on both ends of the damper sleeve. Product is ordered on width and height of duct connection required; damper will be fabricated2" (51) larger in width and height. Collar extends 1.25" (32) beyond the sleeve length.

• Minimum 4"w x 4"h (102 x 102), Maximum 22"w x 22"h (559 x 559).

