Reference:	Client:	
Project:	Consultant:	
Location:	Contractor:	Manufacturing Excellence Model FSD-RD-211
Date:	Submitted by:	True Round Combination Fire/Smoke Damper
		True Round, 1-½ Hour, Class 1, UL-Classified

Application:

The CVS-SAFE4 model FSD-RD-211 is a true round combination fire/smoke damper. The FSD-RD-211 is used to prevent the spread of fire and smoke through a penetration in a fire and smoke rated barrier made by an HVAC duct or transfer. The FSD-RD-211 can be installed vertically or horizontally. The FSD-RD-211 can be installed in static or dynamic systems up to the allowable tested pressures and velocities below.

MAXIMUM VELOCITY: 2000 fpm (10.2 m/s) MAXIMUM PRESSURE: 4" wg (1kPa)

Standard Construction:

	Standard	Optional
Frame Material	20-gauge (1) Galvanized Steel Integral Sleeve	
Blade Material	Double Thickness Galva- nized Steel, equivalent to 18-gauge with welded channel reinforcement	
Frame Depth	16" (406)	20" (508) or 24" (610)
Dimensions	Actual - 1/8" (3)	Actual
Axle Bearings	Bronze Oilite (press fit into frame)	
Axle Material	3/8" (10) Square, Plated Steel	
Jackshaft	1/2" (13) Dia. plated steel	
Seals	Pressure Sensitive 450°F (232°C) sandwiched be- tween blades	
Linkage	Jackshaft to blade	
Retaining Plates	Two 20 Gauge (1) galvanized steel completed w/ angle clips	
Heat Responsive Device	Electric thermostat (165°F - 74°C)	212°F (100°C) 250°F (121°C) 350°F (177°C)
Operating Temp.	350° (177°C)	
Leakage Class Rating	Class 1	Class 2 (see Model FSD-RD-212)
UL Hour Rating	1-½ Hour	

All dimensions shown in inches, parentheses () indicate millimeters.

Minimum & Maximum Sizes:

True Round Model	Minimum Size	Maximum Size
	1.5 Hour	1.5 Hour
FSD-RD-211 (Vertical)	8″ Dia. (203)	24" Dia. (610)
FSD-RD-211 (Horizontal)		

All dimensions shown in inches, parentheses () indicate millimeters.

1 As part of our continuous improvement program, we reserve the right to make further improvements without notice.

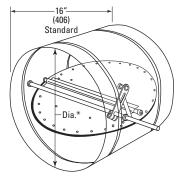


LISTINGS: UL Listing: R27700(UAE), R41135(KSA), R40068(Qatar), R41122(Egypt)

STANDARDS MET:


NFPA Standards: 80, 90A, 92A, 92B and 101 Building Code Standard: ICC International Building Code

*Damper Diameter is furnished approximately 1/8" (3) undercut.



Submittal

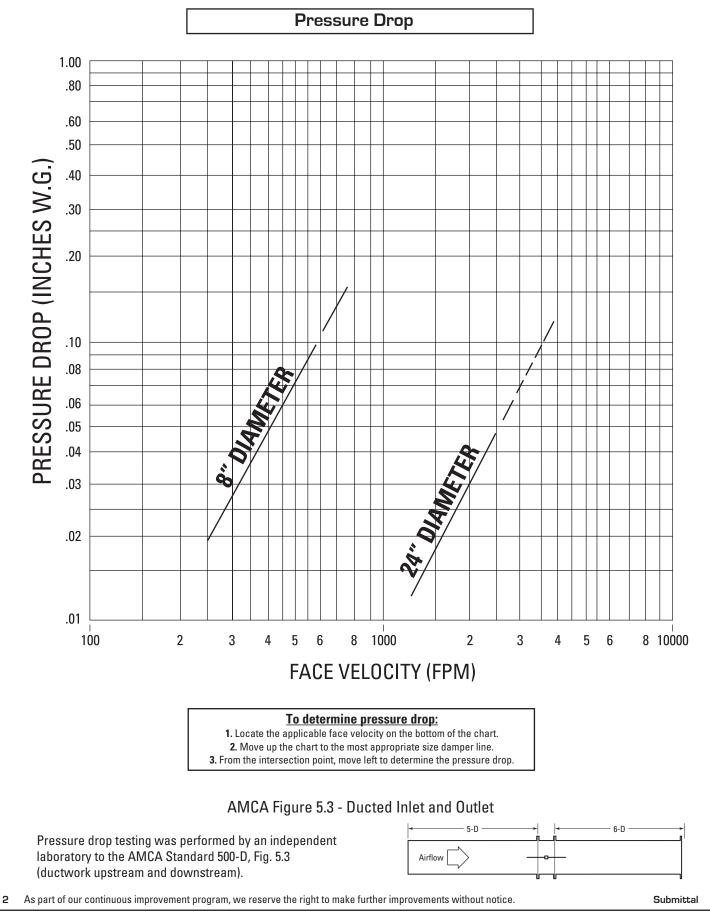
Included Hardware & Mounting Accessories:



Central Ventilation Systems | www.cvshvac.com



PERFORMANCE DATA - Model FSD-RD-211 True Round Combination Fire/Smoke Damper





ACTUATORS & SLEEVES - Model FSD-RD-211 True Round Combination Fire/Smoke Damper

Actuator Requirements:

UL555S requires that all leakage rated dampers be provided with factory mounted actuators. Available actuators vary by damper size and velocity, pressure and temperature ratings. Consult Motor/Actuator sheet for UL Products for current offering.

All electric actuators will be factory wired to a single heatresponsive device. *The default heat-responsive device is a resettable thermostat that interrupts power to the actuator allowing for controlled closure.*

If pneumatic actuators are employed, the actuator will be plumbed to a PFV (Pneumatic Fusible Valve). The PFV is used in conjuction with a restrictor valve to also provide controlled closure.

Sleeve Requirements:

Standard sleeve depth is 16" (406), which is appropriate for use with up to a 5" deep (127) wall/floor and 2-sided mounting angle installation. (See Detail to the right).

When the wall/floor thickness exceeds 5" (127), the FSD-RD-211 can be ordered with an integral sleeve of 20" (508) or 24" (610) to accommodate the thicker wall/floor.

The actuator is always externally installed on the right-hand of the damper when viewed from the jackshaft side. **The damper may be installed/rotated 180°** such that the actuator will be located on the left hand side.

The blade closure line must be within the plane of the fire-rated wall/floor.

